





# BIOSTAT® D-DCU

Your "Fast Lane" to Production





# Agenda

- Introduction
- System Overview
- Hybrid Solution



### Drivers of Standardization for Stainless Steel Fermentation Systems



#### **Key Drivers for Standardization**

- Optimized and proven design
- Simplified and fast project execution
- Spare part availability
- Trained service technicians close to your operation
- Fast delivery
- Reduced costs
- Quickly up and running after commissioning
- Simplified process transfer from one site to the other



### BIOSTAT<sup>®</sup> D-DCU Ideal Platform for :

- Process development
- Process optimization
- Up-scale and down-scale
- Production







# Agenda

- Introduction
- System Overview
- Hybrid Solution



### BIOSTAT<sup>®</sup> D-DCU Your "Fast Lane" to Production



#### **BIOSTAT® D-DCU**

- Standardized, fully-featured SIP | CIP -System
- Microbial and cell culture applications
- Process development to production
- Single or Twin configuration
- Working volumes 10L, 20L, 30L, 50L, 100L, 200L
- Hybrid process solutions for upstream

### BIOSTAT<sup>®</sup> D-DCU System Overview



#### Supply unit

- : Open frame design
- : Thermostat system
- : Gas inlet
- : Exhaust

#### Culture vessel

- : Flat top plate
- : Bottom agitation system
- : Working volume 10 200L
- : H : D ratio (total): 2 : 1 or 3 : 1
- : Various top plate and side ports
- : Sanitary TC sampling port



#### **Control Tower**

- : Single or Twin configuration
- : DCU control System
- : Touch panel
- : Integrated gassing system
- : Integrated pumps



### BIOSTAT<sup>®</sup> D-DCU Control Tower



Control Tower –Single

Control Tower -Twin

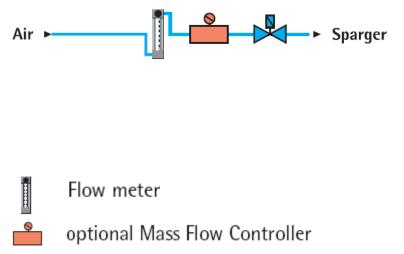
#### **Control Tower**

- Single or Twin Configuration
- 19" Color display with touch screen
- Industrial PC
- Integrated amplifier rack
- Integrated Gassing Module
  - : Airflow (Microbial applications)
  - : 02-Enrichment (Microbial applications)
  - : Gas Flow Ratio Control (Microbial applications)
  - : Advanced Additive Flow (Cell culture applications)
- Up to 6 integrated pumps per vessel
- Agitation motor controller

#### For Twin Configuration please note:

Both vessels may need to be sterilized at the same time since different compressed air settings are may be required for fermentation and sterilization.



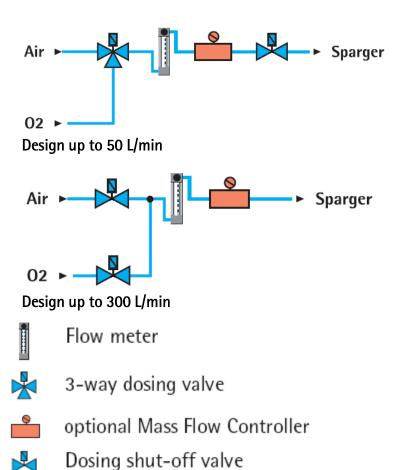


Dosing shut-off valve

#### "Airflow"

- Rotameter for Sparger flow
- Intermitted sparging of air controlled by DOT controller
- Option: DOT control via mass flow controller

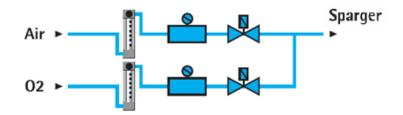




#### "02-Enrichment"

- Gassing system with O2 enrichment capability via solenoid valve
- Rotameter for Total Sparger flow
- Intermitted O2 enrichment controlled via DOT controller
- **Option:** Mass Flow Controller for Total Sparger Flow





#### Flow meter

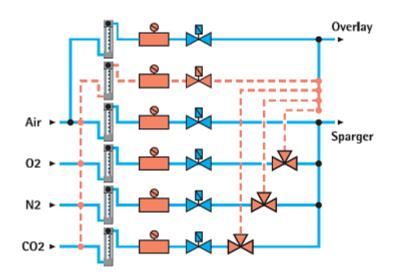


Dosing shut-off valve Mass Flow Controller

#### "Gas Flow Ratio Control"

- Air flow gassing system with O2 supplementation capability via mass flow controller for Air and O2
- Continuous gas flow control of Air and Oxygen via DOT controller
- Rotameter for Total Sparger flow
- O2 Supplementation automatically controlled via pO2 controller





Flow meter

Dosing shut-off valve
 optional dosing shut-off valve
 optional Mass Flow Controller
 optional Gas switch

#### "Advanced Additive Flow"

- Mixing of up to four gases Air, N2, O2 and CO2
- Sparger and Overlay gas outlets
- Air, O2, N2, CO2 routed to Sparger, Air routed to Overlay
- Intermitted or Continuous gas flow control of Air, O2 and N2 via DOT controller
- Intermitted or Continuous gas flow control of CO2 via pH controller
- Each flow path with flow meter
- Each flow path with dosing/ shut off valve
- Option: 6<sup>th</sup> flow path
- Option: Gas switch Sparge or Overlay
- Option: Up to 6 mass flow controller



### BIOSTAT<sup>®</sup> D-DCU Pumps



Control Tower – Single

Control Tower –Twin

#### **Integrated Pumps**

- Up to 6 integrated peristaltic pumps per vessel
  - 1 & 2 fixed speed, on/ off controlled
  - 3 & 4 fixed speed, on/ off controlled
    - or speed controlled
  - 5 & 6 speed controlled
- Watson Marlow pump heads
- Available pumps
  - fixed speed WM 114, 5 rpm
  - fixed speed WM 114, 44 rpm
  - speed controlled WM 114, 0.1-200 rpm
  - speed controlled WM 314, 0.1-200 rpm
- 2 x Connector for external speed controlled pumps per vessel



### BIOSTAT<sup>®</sup> D-DCU Human Machine Interface (HMI)

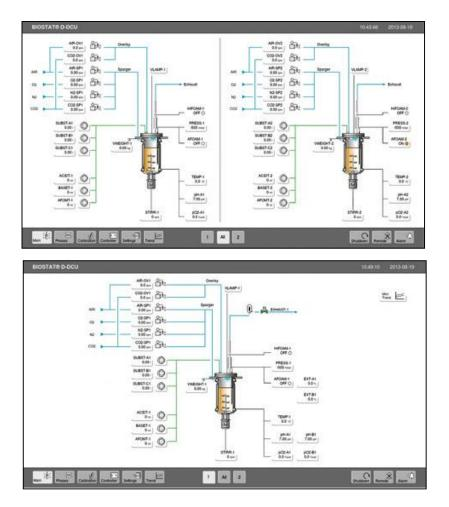


#### Human Machine Interface (HMI)

- Intuitive to use
- Touch panel
- 19" TFT display
- Swivel-mounted

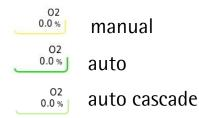


# BIOSTAT<sup>®</sup> D-DCU Operation-Main



#### **Control Tower – Operation Main**

- Vessel process value overview at a glance for Twin systems
- Unit vessel detail process value overview
- Controller status indication





# BIOSTAT<sup>®</sup> D-DCU Operation-Trend

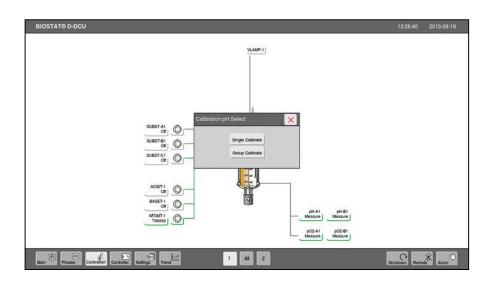
BIOSTAT® D-DCU									13:01:59	2013-08-19		
EMP-1 0.0-c	STIRR-1 Drom	рН-А1 7.00рн	pO2-A1 0.0%ast	TEMP-2	STIRR-2	рН-А2 7.00рн	pO2-A2 0.D%set			n 1		
150.0-c		12,00++	100.0	150.0%	300-pe	12.00,00	100.0-mit					
2 12:04	12:06 12:08 12	10 12:12 12:14	0.0 mm	12:20 12:22 12	0y= 24 1226 1228	2:00,# 12:30 12:32	12:34 12:38 12:38	12:40 12:42 12:44 12:48	12:48 12:50 12:52 12:54 12:	96 12:58 13:00		
	-	2010		100	1	1 AL	10			× O		

#### **Control Tower - Operation Trend Display**

- Up to 8 process variables
- Display time selectable
  - : 1 hour
  - : 12 hours
  - : 72 hours
- Selectable ranges
  - : for each process value
  - : % value of measurement range
- Temporary storage only



# BIOSTAT<sup>®</sup> D-DCU –Control Tower Operation–Calibration

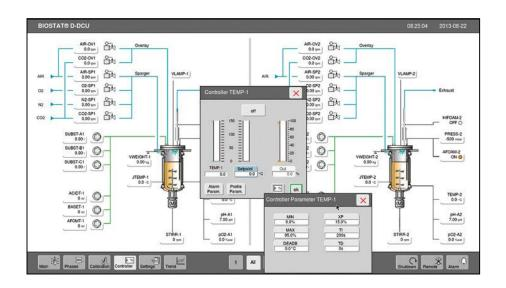


#### **Control Tower - Operation Calibration**

- Single or Group calibration
- User guided calibration routines
- For pH, DOT, turbidity, redox probes
- For pumps (flow totalizer)
- For gas solenoids (gas totalizer)



### BIOSTAT<sup>®</sup> D-DCU Operation-Controller

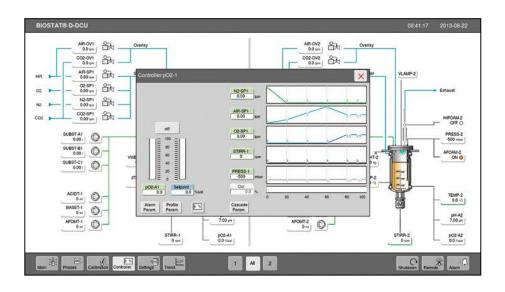


#### **Control Tower Operation – Controller**

- Operations
  - : Mode selection
  - : Servo controller selection
  - : Set point changes
  - : Parameter changes
    - \* min./ max. out put
    - \* PID parameter
    - \* Dead band
  - : Alarm setting



# BIOSTAT<sup>®</sup> D-DCU Operation Advanced DOT Controller

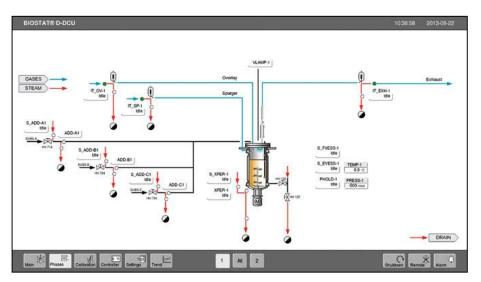


#### Advanced pO2 Controller

- Up to 4 servo controllers
- Free user configurable polyline for parallel or sequential control
- Starting points are depending on DOT controller output
- Selectable starting points



# BIOSTAT<sup>®</sup> D-DCU Operation-Phases



#### **Control Tower - Operation Phases**

Sequence control with interlocks for

- Sterilization
  - Full vessel, incl. gas inlet and exhaust line
  - Empty vessel incl. gas inlet and exhaust line
  - 4-Valve addition array
  - Separate Exhaust filter line
  - Sampling valve
  - Darin valve
  - Transfer group
- WIT test with external filter check system
- CIP sequence
- Valve switch



### BIOSTAT<sup>®</sup> D-DCU Measurement and Control Capabilities

	Measurement	Control	Comments
Agitation speed	Х	Х	Servo drive
Temperature	Х	Х	Controlled via closed loop thermostat system
pH_1 & pH_2	X	Х	Controlled via CO2 (Solenoid) or MFC / Acid pump + Base pump (analogue or digital)
pO2_1 & pO2_2 (Clark or Optical)	X	Х	Controlled via agitation speed; O2/ N2 supplementation (solenoid or MFC); Substrate; Pressure
Foam	Х	Х	Conductivity probe
Level	Х	Х	Conductivity probe
Redox	Х	-	
Vessel pressure	Х	Х	
Vessel weight	Х	Х	
Turbidity (Cell density)	Х	Х	Fundalux II
Substrate A & B & C & D	(X) via GFC	Х	Control of internal unused or additional optional peristaltic pump (internal or external)
External signals	Х		For connection of external amplifier
MFC 16 (Air, N2; O2; CO2)	Х	Х	
Balances 14	Х	0	For Gravimetric Flow Control or addition vessel weight measurement.



### BIOSTAT<sup>®</sup> D-DCU Supply Unit



Supply unit 10-30L

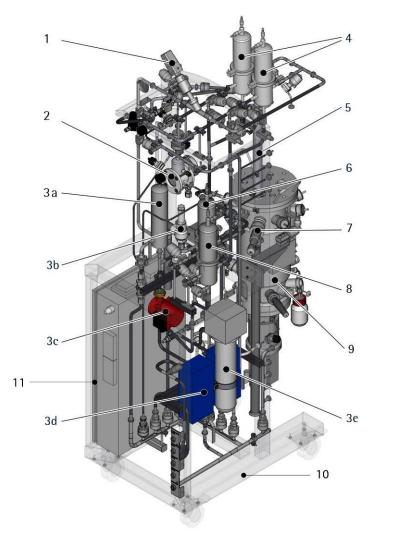
#### Supply Unit

Open frame design with...

- Gas inlet and Exhaust line
- Thermostat system
  - Closed-loop pressurized water system with circulation pump and heat exchanger for cooling
  - Heating
    - : 10-30L: Alternatively via stainless steel heat exchanger
      - (cupper soldered) or electrical heating for fermentation and sterilization. Please note: Empty vessel sterilization requires clean steam supply
    - : Option: Stainless steel heat exchanger (stainless steel welded)
    - : 50-200L: Auxiliary electrical heater available (for process temp control only)
- Temperature control range
  - 8 °C above cooling water up to 90 °C
- Sterilization temperature
  - up to 130 °C



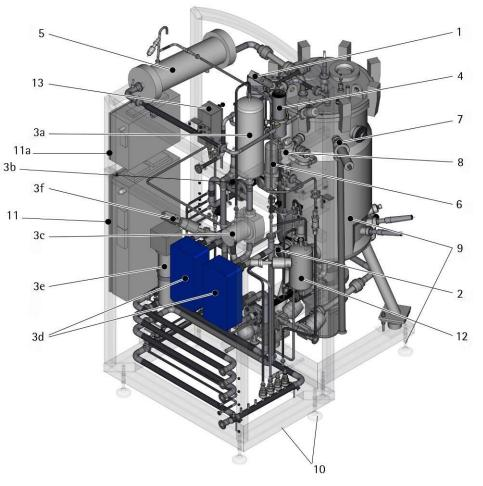
### BIOSTAT<sup>®</sup> D-DCU Supply Unit Components: 10-30L



1	Pressure control valve
2	Sight glass buffer system DMS
3 3a 3b 3c 3d 3e	Temperature control system Pressure compensation vessel Safety valve Circulation pump Heat exchanger Variant: Electrical heating
4	Variant: Dual exhaust filter line
5	Exhaust cooler
6	Gas inlet filter "Sparger"
7	Safety valve / Bursting disc w/ flow tube
8	Gas inlet filter "Overlay"
9	Culture vessel
10	Piping frame on casters
11	PV-Box w/ electrical and pneumatic components



### BIOSTAT<sup>®</sup> D-DCU Supply Unit Components: 50-200L



1	Pressure control valve
2	Sight glass buffer system DMS
3	Temperature control system
3a	Pressure compensation vessel
3b	Safety valve
3c	Circulation pump
3d	Heat exchanger
3e	Auxiliary electrical heater
3f	Continues controlled steam valve
4	Exhaust filter
5	Exhaust cooler
6	Gas inlet filter "Sparger"
7	Safety valve / Bursting disc w/ flow tube
8	Gas inlet filter "Overlay"
9	Culture vessel w/skit and leveling feet's
10	Piping skid w/ feet's
11	PV-Box w/ electrical and pneumatic components
11a	PV-Box extension
12	Buffer fluid vessel for DMS
13	Control box lid lifting device



### BIOSTAT<sup>®</sup> D-DCU Gas Inlet



#### Sparger aeration


- Stainless steel filter housing
- Bypass line if no Overlay line is installed
- Option: WIT ready filter housing

#### **Overlay aeration (Cell culture)**

- Stainless steel filter housing
- Option: WIT ready filter housing



### BIOSTAT<sup>®</sup> D-DCU Exhaust



#### Dual w/ WIT (10-30L)

Basic (10-30L)

Dual w/ WIT (50 - 200L)

#### Exhaust filter, basic (10-30L only)

- Stainless steel filter housing directly mounted on Exhaust cooler
- High foam sensor included

Exhaust filter line (10-200L)

Single filter line

#### or

Dual parallel filter line for in process sterilization

Stainless steel filter housing

High foam sensor included

**Option**: Exhaust heater

Option: WIT ready filter housing



### BIOSTAT<sup>®</sup> D-DCU Supply Unit Exhaust Cooler / Pressure Control Valve



Exhaust cooler (50 – 200L)



Pressure control valve

### Exhaust Cooler (10-30L)

- Mounted on culture vessel lid
- Shell and tube heat exchanger

### Exhaust Cooler (50-200L)

- Mounted in piping skid
- Shell and tube heat exchanger

#### Pressure control valve

• Mounted in piping skid



### BIOSTAT<sup>®</sup> D-DCU Culture Vessel



#### Culture vessel

- Vessel with bottom agitation
- Working volume 10, 20, 30, 50, 100, 200L
- Aspect ratio H : D (total): 2:1 or 3:1
- Jacketed stainless steel vessel with torospherical bottom
- Longitudinal viewing window
- Vessel fabrication: PED or ASME or China licence
- Material
  - : Product contact: stainless steel AISI 316L, EPDM, borosilicate glass others: AISI 304
  - : Surface: internal: Ra [3:1 | 2:1] <= 0.8 | 0.4  $\mu$ m, electropolished



### BIOSTAT<sup>®</sup> D-DCU Volume Overview

Vessel description	Working Volume [L]	Total Volume [L]				
10-2   10-3	4,5 - 10   3,5 - 10	14   15				
20-2   20-3	5.5 – 20   3.5 – 20	29   31				
30-2   30-3	6.5 – 30   5.5 – 30	42   41				
50-2   50-3	13 – 50   13 – 50	74   77				
100-2   100-3	24 - 100   24 - 100	152   152				
200-2   200-3	47 – 200   41 – 200	313   323				



### BIOSTAT<sup>®</sup> D-DCU Culture vessel port overview

Description Vess	sel 10 L	20 L	30L	50 L 100 L		200 L		
Lid	1 x sight glas 1 x port for E 9 x 19 mm p Lifting handl	ort	tion	1 x sight glass for illumination 1 x spare port DN 50 1 x port for CIP - connection (2x 200L) 1 x port for Exhaust 8 x 19 mm port 3 x lifting eyes				
Upper side ports	1 x port for r		1 5	<ul> <li>3 x 25 mm port</li> <li>1 x Sparger aeration</li> <li>1 x Overlay aeration / Bypass sparger</li> <li>1 x port for rupture disc / safety valve</li> <li>1 x DN50</li> <li>1 x rectangular sight glass</li> </ul>				
Lower side ports	5 x 25 mm p 1 x sanitary 1 x port for t		ensor	5 x 25 mm port 1 x sanitary TC 50.5 port 1 x port for temperature sensor				
Bottom	1 x flange fo 1 x Harvest /	5		1 x flange for agitator 1 x Harvest / Drain valve				



### BIOSTAT<sup>®</sup> D-DCU Scalability via geometrical similarity

Scale	10-2	20-2	30-2	50-2	100-2	200-2	10-3	20-3	30-3	50-3	100-3	200-3
Total volume [L]	14	29	42	74	152	313	15	31	41	77	152	323
Working volume [L]	10	20	30	50	100	200	10	20	30	50	100	200
Min. working volume [L]	3,5	5,5	6,4	13	24	47	2,5	3,5	5,4	13	24	41
H:D ratio [Total Volume]	2.0	2.0	2.2	2.4	2.2	1.9	2.9	3.0	2.9	3.1	3.2	3.2
H:D ratio [Working Volume]	1.3	1.4	1.6	1.6	1.5	1.3	1.9	1.9	2.1	2.1	2.1	2.1
Impeller to vessel	6-blade disc Impeller						6-blade disc Impeller					
diameter ratio	0.40	0.40	0.39	0,39	0.40	0.40	0.40	0.40	0.40	0.40	0.41	0.40
Max. impeller tip seed	6.7	6.6	6.6	6.4	6.6	7.0	5.9	6.0	6.0	5.9	5.9	6.0
Impeller to vessel	3-blade segment impeller											
diameter ratio	0.40	0.40	0.39	0,39	0.40	0.40						
Max. impeller tip seed	1.9	2.1	2.0	2.0	2.1	2.0						



### BIOSTAT<sup>®</sup> D-DCU Lid Lifting Device

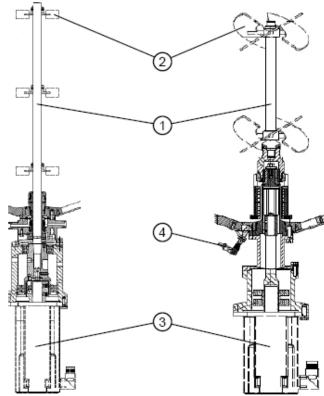


Lid lifting device 200L

#### Lid lifting device

- Available for vessel sizes from 30 200L
- Pneumatic operated
- Swivel and lockable

### BIOSTAT<sup>®</sup> D-DCU Agitation Shafts



#### Agitator w/ DMS



①Stirrer shaft

#### ② Impeller

- ③ Motor
- ④ Speed sensor

#### Agitation shaft sealing

#### Double mechanical seal w/ buffer fluid system

- For microbial and cell culture application
- Lubricated by pressurized condensate
  - Compressed Air pressurization Option: Low level alarm monitoring
  - Steam pressurization
- Sealing material: SIC/carbon graphite
- Condensate vessel with viewing window

#### Magnetic drive

- For cell culture application only
- Shaft speed monitoring



### BIOSTAT<sup>®</sup> D-DCU Agitation Motor



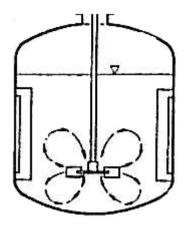
#### Agitation motor

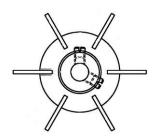
- Bottom agitation system
- Brushless DC Servomotor
- Gear and maintenance free
- Easy to clean due to smooth surface

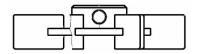
sartorius stedim



### BIOSTAT<sup>®</sup> D-DCU Impeller for Microbial Application







#### 6-blade disk impeller

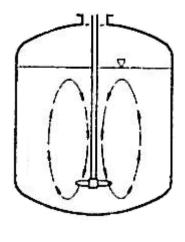
The 6-blade disk impeller produces a flow which moves radially away from the shaft and has a high energy dissipation density. This impeller breaks up air bubbles effectively and thereby improves oxygen transport in the liquid phase. At the same time, high local shear forces are also generated which can have a negative influence on the growth of shear-stress-sensitive organisms (cell cultures, filament-producing fungi).

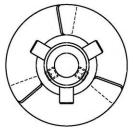
Design:

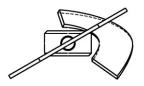
Impeller diameter =  $0.4 \times inner \vee essel diameter$ 



### BIOSTAT<sup>®</sup> D-DCU Impeller for Cell Culture Application







#### 3-blade segment impeller

3-blade segment impellers for cell culture applications, especially for shear sensitive cells and microcarrier cultures.

The impeller creates an axial downward flow (upward flow version available as option) and thereby achieves homogenous and thorough mixing of the culture medium while minimizing shearing forces.

Design:

Impeller diameter = 0.5 x inner vessel diameter



### BIOSTAT<sup>®</sup> D-DCU Aeration Devices



**Ring sparger** 



### Microbial and Cell Culture application

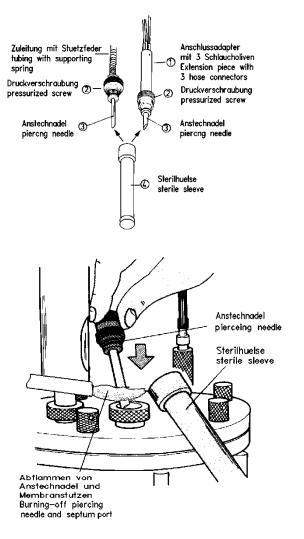
- Ring sparger for 25 mm upper side port
- Holes from bottom

### Cell culture application

- Micro sparger for 25 mm upper side port
- $\bullet$  Sintered stainless steel frit 20  $\mu m$



### BIOSTAT<sup>®</sup> D-DCU Addition Devices: Needle Kits



### Needle assembly for 19 mm port

#### **Product description**

- For installation 19 mm top plate port
- Available as
  - : 1-Channel assembly
  - : 3-Channel assembly

- 1. Sterilization in an autoclave together with the addition bottles
- 2. Sterilization of the culture vessel with septum/ blind plug assembly
- 3. Remove septum bind plug and the sterile sleeve of the needle and pierce the septum with the needle



### BIOSTAT<sup>®</sup> D-DCU Addition Devices: SACOVA



Sacova valve closed



Sacova valve open

### Safety Containment Valve (Sacova)

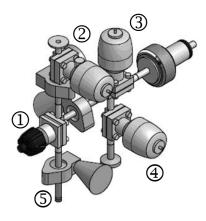
#### **Product description**

- Sterile valve for a 19 mm top plate port
- 1-Channel or 3-Channel assembly available
- For tubing 3,2 x 1,6 mm
- High containment class

- 1. Sterilization in an autoclave together with the addition bottle or connected C-flex tubing using a BioWelder for sterile connection
- 2. After autoclaving installation in the culture vessel and sterilization together with the culture vessel



### BIOSTAT<sup>®</sup> D-DCU Addition Devices: 4-Valve Addition Array



- $\ensuremath{\textcircled{}}$  Manual addition value
- <sup>②</sup> Steam valve
- ③ Bioreactor valve
- ④ Condensate valve
- S Hose barb for feed connection



### 4-Valve Addition Array, auto

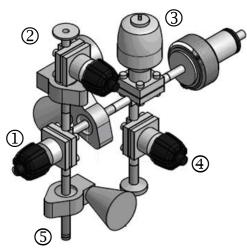
### **Product description**

- Automatic resterilizable valve array for 25 mm port
- For multiple sterile connections during the process
- Perfect fit for connection of bags using BioWelder
- High containment class

- 1. Automatic sterlization independently of culture vessel
- 2. Manual addition valve to be autoclaved with addition bottle/ bag or TPE tubing
- 3. After autoclaving connection of addition valve and sterlization by steaming of connection lines



### BIOSTAT<sup>®</sup> D-DCU Addition Devices: 4 Valve Addition Array, man



- ① Manual addition valve
- <sup>②</sup> Steam valve
- ③ Bioreactor valve
- ④ Condensate valve
- S Hose barb for feed connection

### 4-Valve Addition Array, man

### **Product description**

- Resterilizable valve array for 25 mm port
- Automatic bioreactor, manual vales for steam, condensate and addition
- For multiple sterile connections during the process
- Perfect fit for connection of bags using BioWelder
- High containment class

- 1. Manual sterlization separate to culture vessel
- 2. Manual addition valve to be autoclaved with addition bottle/ bag or TPE tubing
- 3. After autoclaving connection of addition valve and sterlization by steaming of connection lines



### BIOSTAT<sup>®</sup> D-DCU Sampling



#### Resterilizable Sampling Valve, Keofit

#### **Product description**

- Resterilizable Keofit sampling valve for TC 50.5 sanitary port
- For multiple samplings during the process
- Manual steam valve
- Incl. Sterile sleeve
- **Optional:** Automatic sterilization via automatic steam valve



### BIOSTAT<sup>®</sup> D-DCU Containment Sampling



### Resterilizable Containment Sampling System

#### **Product description**

- Resterilizable Keofit sampling valve for TC 50.5 sanitary port
- For multiple sterile samplings during the process
- Manual steam and condensate valves
- Containment sampling bottle
- **Optional:** Automatic sterilization via automatic steam and condensate valves



### BIOSTAT<sup>®</sup> D-DCU Single-use Sampling

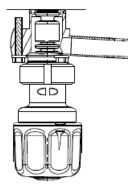


#### TAKEONE® Single-use sampling

- Aseptic sampling system
- Ready to use
- NO cleaning, preparation and sterilization
- QUICKSEAL<sup>®</sup>: aseptic tube sealing system
- Sampling bag sealed & disconnected in seconds



### BIOSTAT<sup>®</sup> D-DCU Drain Valve





Drain valve (100-200L)

### Drain valve

### **Product description**

- Radial sealed with TC connection
- Manual or automatic operated
- Sterile sleeve or Condensate line w/ steam trap
- Optional: Automatic sterilization via automatic steam and condensate valves or transfer group



### BIOSTAT<sup>®</sup> D-DCU Temperature Measurement of Condensate Lines



Contact temperature sensor at addition valve array

#### Temperature measurement of condensate lines

- For all relevant condensate lines in sterile area
- Contact temperature sensors
- Monitoring via Control Tower



### BIOSTAT<sup>®</sup> D-DCU Transfer Valve Group



Transfer valve group (10-30L)

#### Transfer valve group (10-30L)

- Automatic valves for steam and Condensate lines
- Manual transfer valve

### Transfer valve group (50-200L)

- Automatic valves for steam and Condensate lines
- Automatic transfer and drain valve



### BIOSTAT<sup>®</sup> D-DCU Cleaning In Place (CIP)



Spray ball piping (200L)

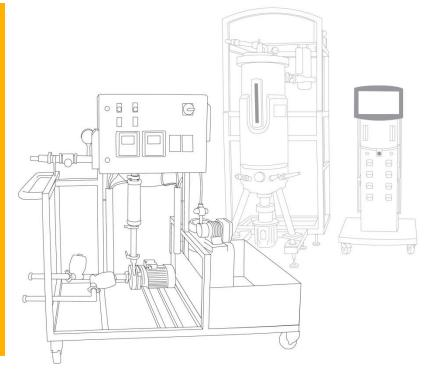
### **Cleaning In Place**

For the use of an external CIP system, culture vessel is used as a batching tank

- Available for vessel sizes 10 200L
- SIP / CIP header
- Automatic CIP sequence for:
  - : Culture vessel
  - : Aeration line
  - : Exhaust line
  - : 4-valve addition array, auto
  - : Transfer group
- Draining of all CIP lines with compressed air
- Option: Electronic discrete handshake signals (potential free signals)
  - 1) "DCU message": CIP request
  - 2) "CIP message": CIP confirm
  - 3) "CIP message": CIP run
  - 4) "DCU message": CIP cycle active

## BIOSTAT<sup>®</sup> D-DCU mobile CIP Unit



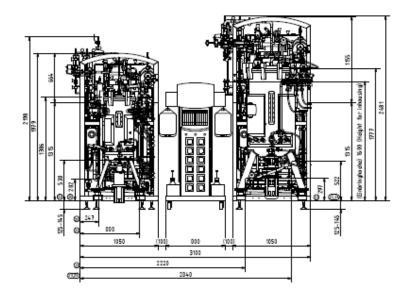


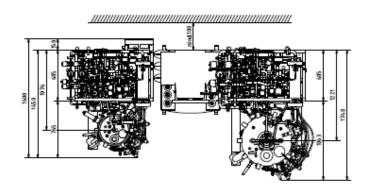
#### mobile CIP Unit

- One system for all vessel sizes (10L 200L)
- High & low conductivity measurement
- Pump dry run protection
- Up two integrated dosing stations
- D-DCU communication interface for automated CIP sequence control



### BIOSTAT<sup>®</sup> D-DCU Supporting Documentation





# **Supporting Documentation**

### Pre-order:

- Data sheet
- Arrangement plan
- Reference P&ID

### Post-order:

- Reference 3D model for room planning
- Operating manual
- Consumable list
- Qualification package
  - As build P&ID
  - Material certificates
  - Functional specification
  - IQ/OQ protocols





# Agenda

- Introduction
- System Overview
- Hybrid solution

# Hybrid Solutions

Flexboy<sup>®</sup> or Flexel<sup>®</sup> bags can be connected to the BIOSTAT<sup>®</sup> D-DCU for corrective agent and feed addition to reduce cleaning effort. Together with our media preparation system FlexAct<sup>®</sup> MP and our cell harvest FlexAct<sup>®</sup> CH, a completely hybrid upstream process solution can be installed at unprecedented low investment cost and a short timeline.



FlexAct<sup>®</sup> MP (Media Preparation)



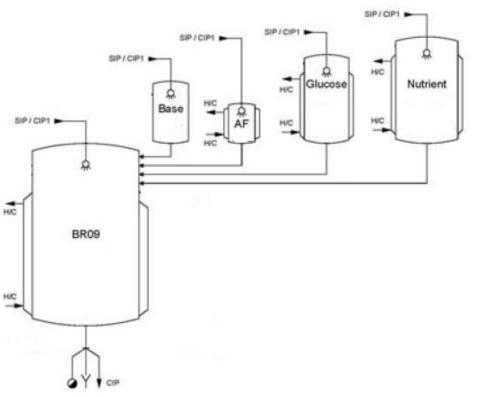
### Drivers for Hybrid Solutions

- Reduced cleaning validation
- Pre-sterilized and pre-assembled storage vessels

sartorius stedim

- Simplified liquid handling and media preparation
- Convenient liquid transportation of feeds, intermediates etc.
- Lower capital investments
- Accelerated commissioning and qualification
- Cost savings

# **Common Stainless Steel Bioreactor Design**



Common stainless steel bioreactor design

• Stainless steel storage vessels for corrective agents and feeds

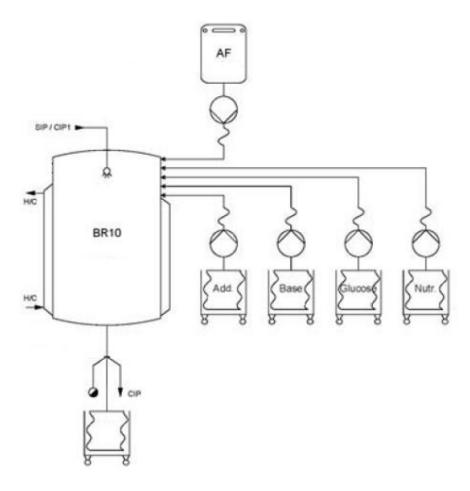
sartorius stedim

- SIP / CIP requirements for all vessels
- High Steam / WFI requirements
- High capital investment

# Example of a Hybrid Solution



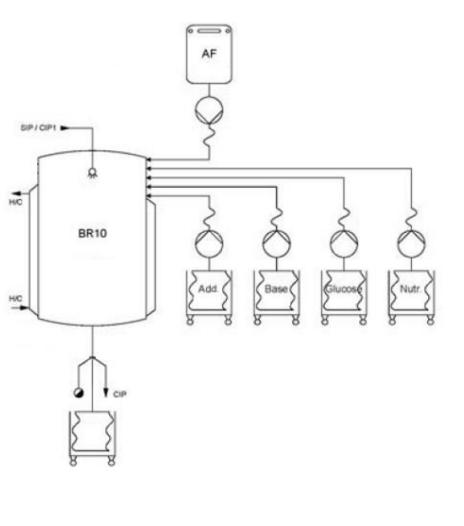
Stainless Steel Bioreactor with Single-Use Bags



#### Advantages

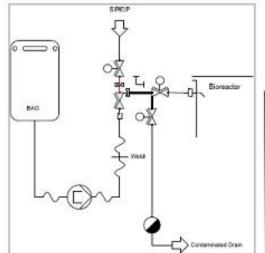
- Single-use bags for media storage and harvest
- SIP / CIP requirement for bioreactor only
- Low Steam / WFI requirements
- Fully flexible
- Reduced cleaning validation
- Lower capital investment

# Example of a Hybrid Solution How to Connect Single-Use Bags?





- Autoclave re-usable valve with TPE tubing
- SIP of addition / harvest group after connection of the autoclaved valve
- Connect TPE tubing from bag and valve by welding via e.g. BioWelder<sup>®</sup>








# BIOSTAT<sup>®</sup> D-DCU

# sartorius stedim

# Your Fast Track to a Complete Upstream Solution

from Media Prep to Cell Harvest



**FlexAct**<sup>®</sup>





# Thank you for your attention